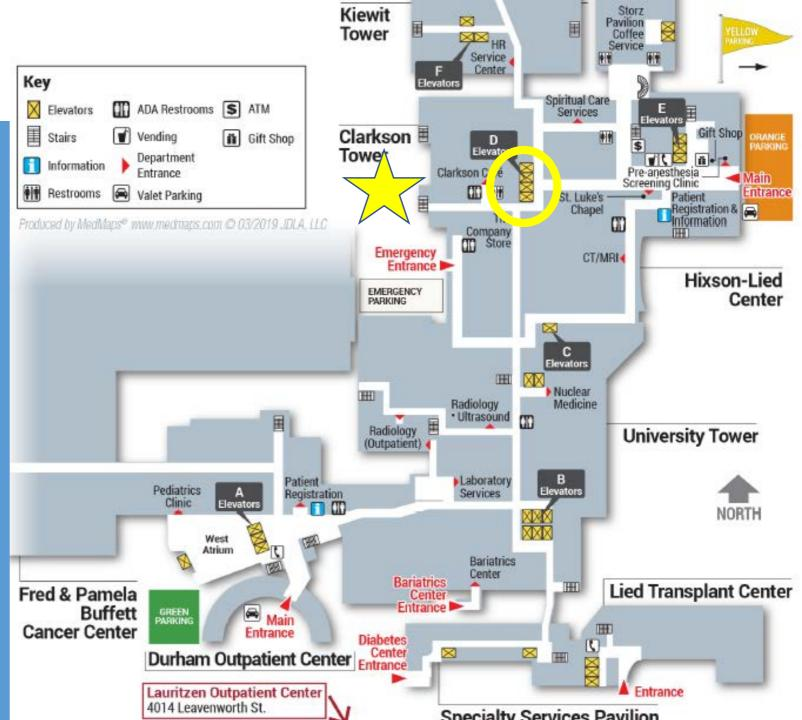
Clarkson Hospital: Patient Floors 2-9

- **Floors 2, 3, 5, 6, 7, 8, 9:**
 - Take Service Elevators to access patient Floors.
 - Note: 2nd Floor: Exit side of vending, take left past surgical offices to 2 Observation & Short Stay.
 - **4th Floor:**
 - Take Service Elevators to 1st floor.
 - **Exit Elevator Corridor**
 - Take public elevator "D" to 4th floor.
 - **Note:** 4th Floor = Pediatrics.



Clarkson Tower: Building 8



Below is the code for Patient Rooms in Clarkson Tower

First Number identifies the building floor.

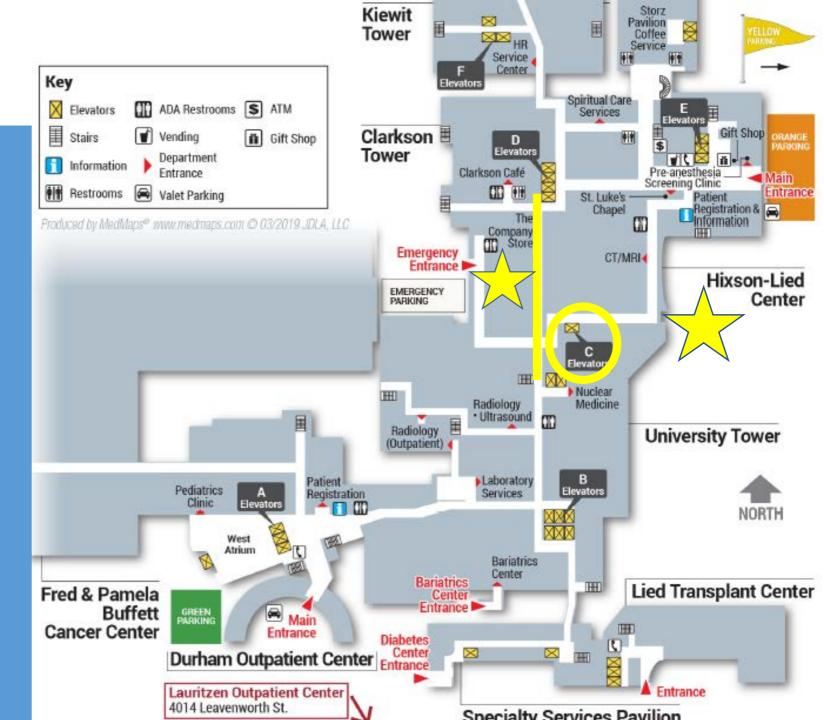
Second Number identifies the building

Final two numbers identify the room number.

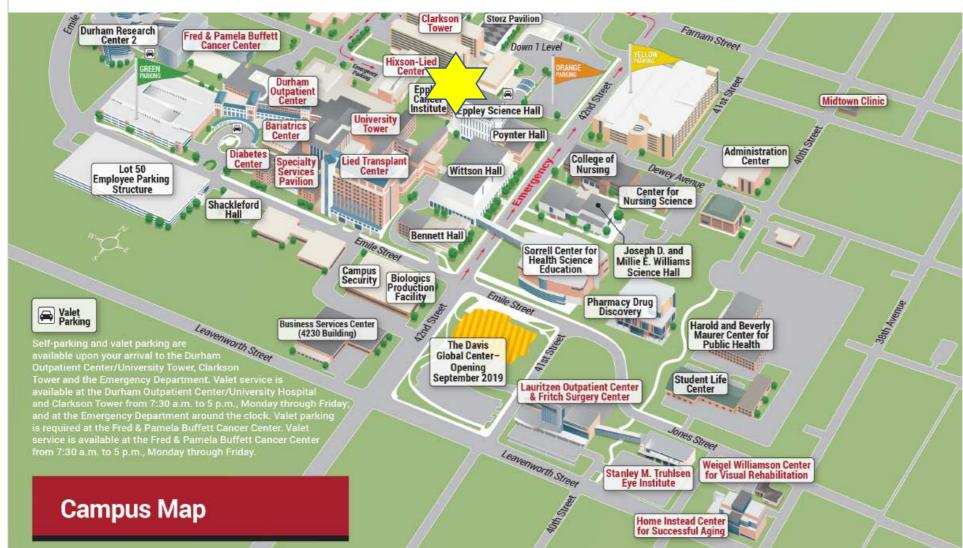
So room 5821= Floor: 5 Building: 8 (Clarkson Tower) Room: 21

Hixson Lied Center: ER & NICU Tray Delivery

- Take Clarkson Hospital Service Elevators to 1st Floor.
- Exit Elevator Corridor
- **Follow Corridor to:**
 - Emergency Room. Access area via clipboard fob.
 - NICU Use "C" Elevator to 4th floor NICU.



Hixson Lied: Emergency & NICU

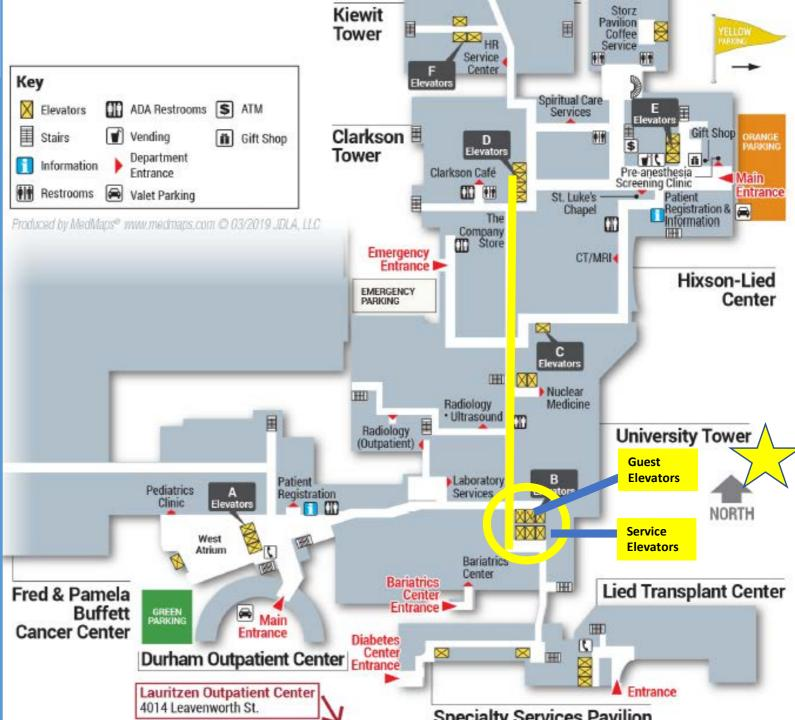


Below is the code for Patient Rooms in the Emergency Department and the NICU in Hixson Lied

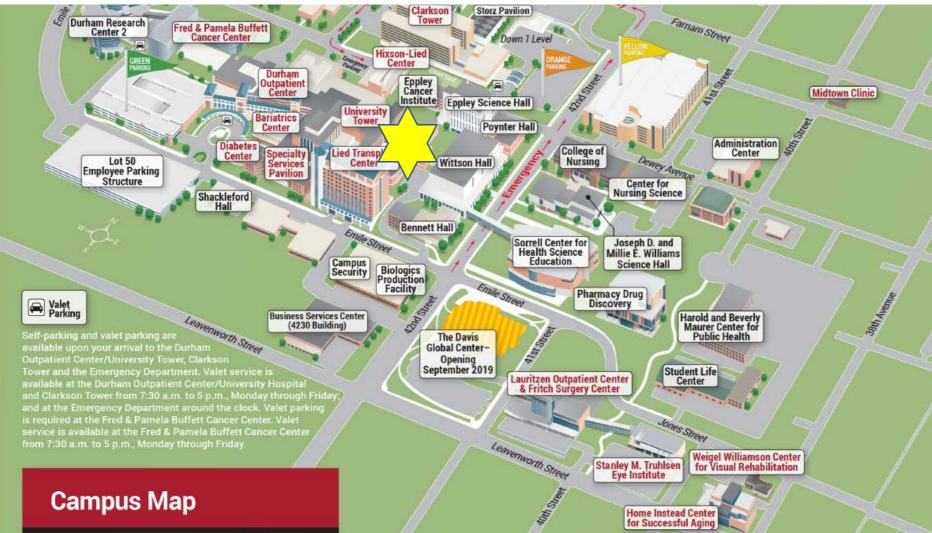
ED = Exam C, F, T NICU = 4HE & 4HW

University Tower: Cath Lab & Patient Floors 4-7

- Take Clarkson Hospital Service Elevators to 1st Floor.
- Exit Elevator Corridor
- **Follow Corridor to University Tower B.**
- 1st Floor Cath Lab is across from Service Elevators
- **Floors 4 & 7:**
 - Take University Tower <u>Guest</u> Elevators.
- Floors 6
 - Take University Tower <u>Service</u> Elevators.
- **Floor 5**:
 - **Take <u>Guest</u> Elevator to 3**
 - **u** Turn right towards Wittson Hall.
 - Proceed to 1st double bank elevators (left side of hall next to room 3227)
 - Exit elevator left, then take right and deliver in carpet hallway



University Tower: Buildings 4,3,2



Below is the code for Patient Rooms in University Tower

First Number identifies the building floor.

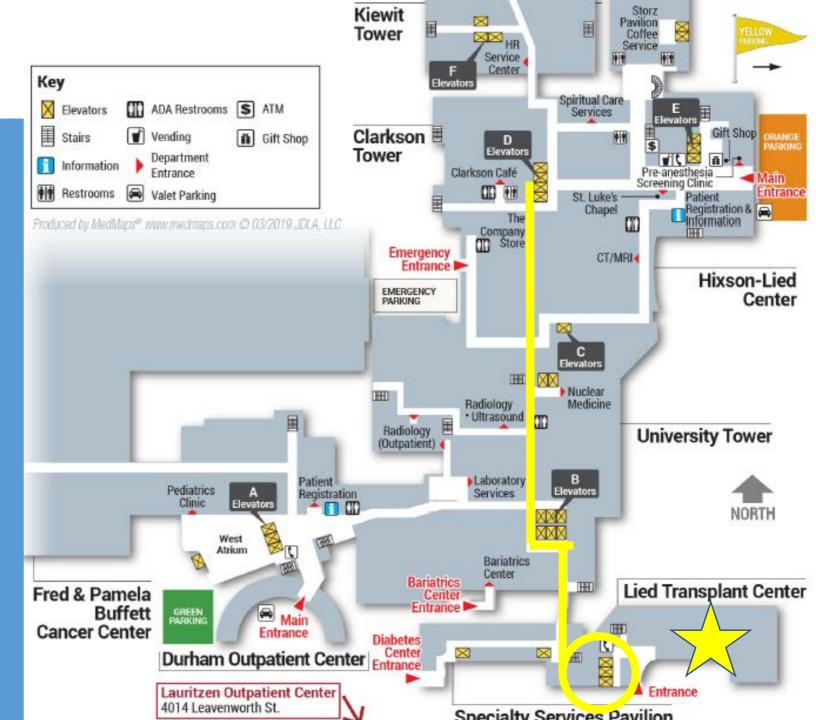
Second Number identifies the building

Final two numbers identify the room number.

So room 5421= Floor: 5 Building: 4 (University Tower) Room: 21

Lied Transplant Center: Patient Floors 4-7

- Take Clarkson Hospital Service Elevators to 1st Floor.
- Exit Elevator Corridor
- Follow Corridor to University Tower.
- Take corridor past University Tower Service Elevators.
- **Floors 4 7:**
 - Take corridor to Lied Transplant elevators at end of hall.
- Note: when returning, utilize elevators from group of 3 (the single elevator will not take you to 1R hallway).



Lied Transplant Center: Building 7



Below is the code for Patient Rooms In the Lied Transplant Center

First Number identifies the building floor.

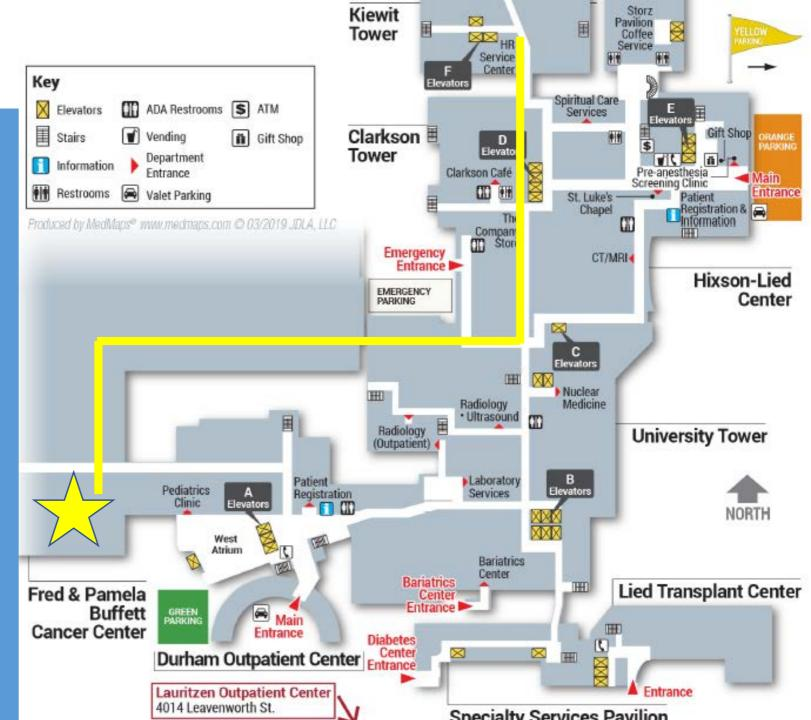
Second Number identifies the building

Final two numbers identify the room number.

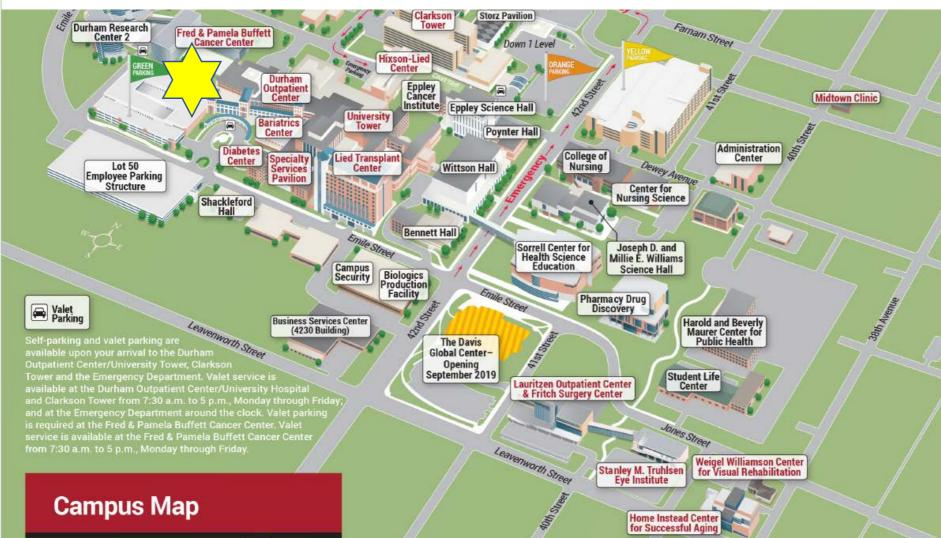
So room 5721= Floor: 5 Building: 7 (Lied Transplant Center) Room: 21

Buffett Cancer Center: Patient Floors 6-8

- Take Clarkson Hospital Service Elevators to 2nd Floor.
- Exit Elevator Corridor using doors next to vending machines.
- Turn left and take right through double doors, follow corridor & directional signage.
- Pass Hixon-Lied C Elevators and take right towards Buffett Cancer Center.
- Continue to follow corridor up ramp & continue to follow directional signage to Buffett Cancer Center.



Buffett Cancer Center: Building 12



Below is the code for Patient Rooms In the Buffett Cancer Center

First Number identifies the building floor.

Second Number identifies the building

Final two numbers identify the room number.

So room 61221= Floor: 6 Building: 12 (Lied Transplant Center) Room: 21